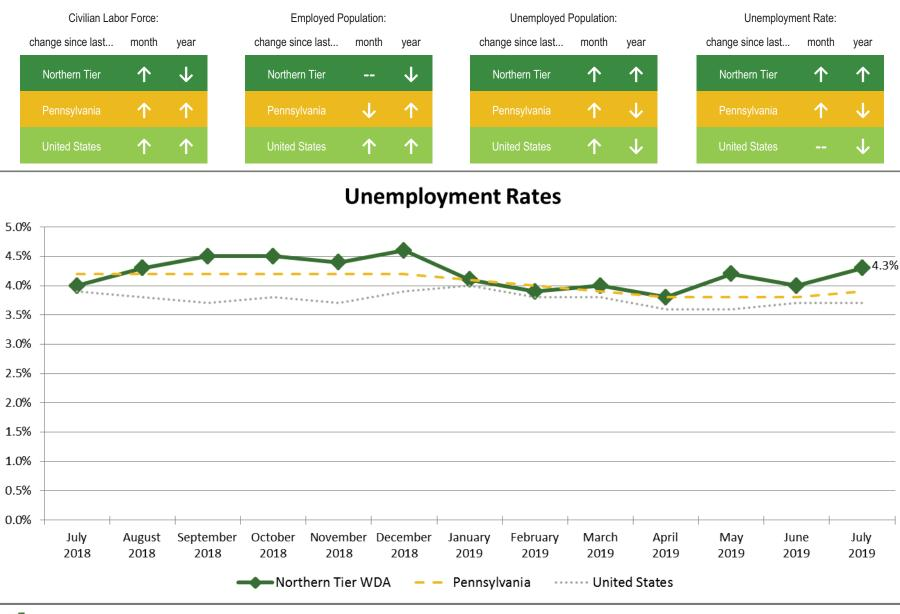
# Northern Tier Labor Market Status Report -- July 2019





Preliminary July 2019 seasonally adjusted data (downloaded August 2019) Provided by the Center for Workforce Information and Analysis (CWIA), Pennsylvania Department of Labor and Industry.

CWIA), Pennsylvania Department of Labor and Industry. CWIA is not liable for the content as presented nor does CWIA necessarily endorse the statements made herein.

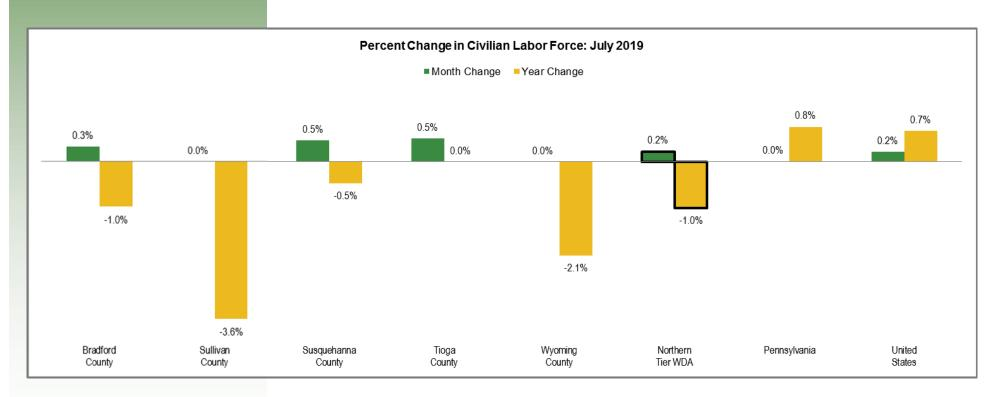
## **July 2019**

#### **Civilian Labor Force**

Bradford County	29,000
Sullivan County	2,700
Susquehanna County	20,600
Tioga County	19,100
Wyoming County	13,800

The labor force is comprised of individuals who are working, waiting for a layoff to end, or are actively seeking work. The graph below highlights changes in the civilian labor force as a percentage of the area's total civilian labor force.

		Change Since	
	July 2019	June 2019	July 2018
Northern Tier	85,200	200	-900
Pennsylvania	6,470,000	1,000	51,000
United States	163,351,000	370,000	1,142,000





Preliminary July 2019 seasonally adjusted data (downloaded August 2019) Provided by the Center for Workforce Information and Analysis (CWIA), Pennsylvania Department of Labor and Industry. CWIA is not liable for the content as presented nor does CWIA necessarily endorse the statements made herein.

Prepared by the Central Pennsylvania Workforce Development Corporation (CPWDC)

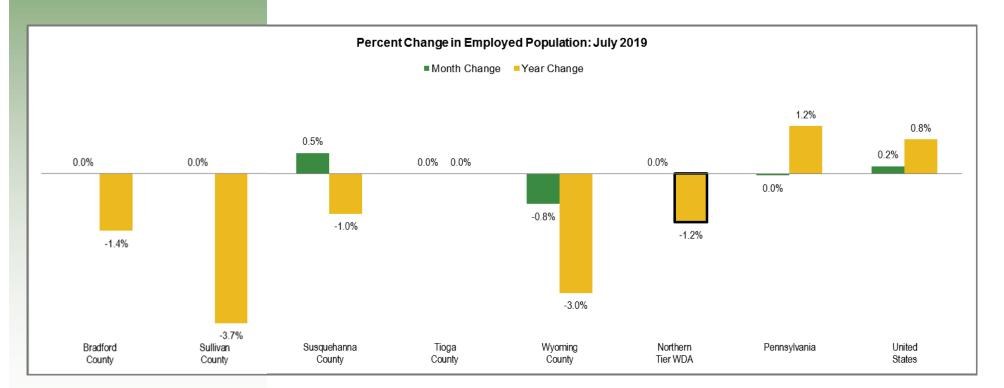
### **July 2019**

### **Employed Population**

Bradford County	27,800
Sullivan County	2,600
Susquehanna County	19,800
Tioga County	18,200
Wyoming County	13,100

The employed population includes individuals who are working. The graph below highlights changes in employment as a percentage of the area's total employment.

		Change Since	
	July 2019	June 2019	July 2018
Northern Tier	81,600	0	-1,000
Pennsylvania	6,220,000	-3,000	72,000
United States	157,288,000	283,000	1,324,000





Preliminary July 2019 seasonally adjusted data (downloaded August 2019) Provided by the Center for Workforce Information and Analysis (CWIA), Pennsylvania Department of Labor and Industry. CWIA is not liable for the content as presented nor does CWIA necessarily endorse the statements made herein.

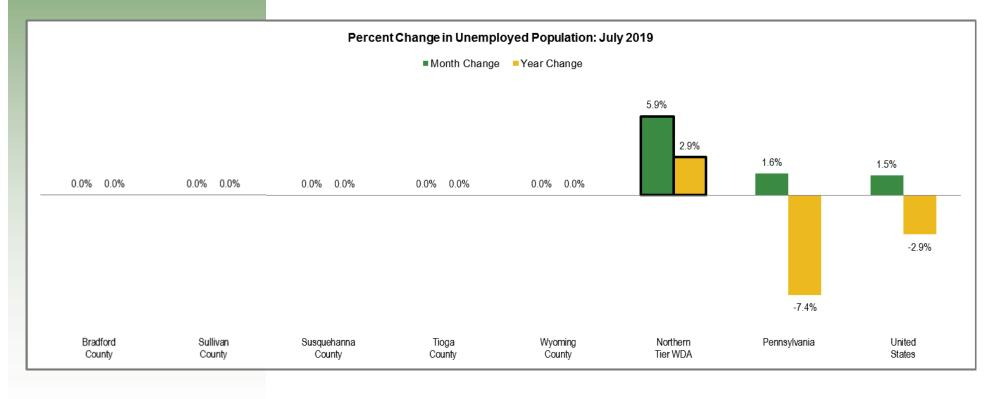
Prepared by the Central Pennsylvania Workforce Development Corporation (CPWDC)

### **Unemployed Population**

Bradford County	1,100
Sullivan County	100
Susquehanna County	800
Tioga County	900
Wyoming County	600

The unemployed population is made up of individuals who are not working, but are waiting for a layoff to end or are actively seeking work. The graph below highlights changes in unemployment as a percentage of the area's total unemployment.

	Change Since		e Since
	July 2019	June 2019	July 2018
Northern Tier	3,600	200	100
Pennsylvania	250,000	4,000	-20,000
United States	6,063,000	88,000	-182,000





Preliminary July 2019 seasonally adjusted data (downloaded August 2019) Provided by the Center for Workforce Information and Analysis (CWIA), Pennsylvania Department of Labor and Industry. CWIA is not liable for the content as presented nor does CWIA necessarily endorse the statements made herein.

Prepared by the Central Pennsylvania Workforce Development Corporation (CPWDC)

### **July 2019**

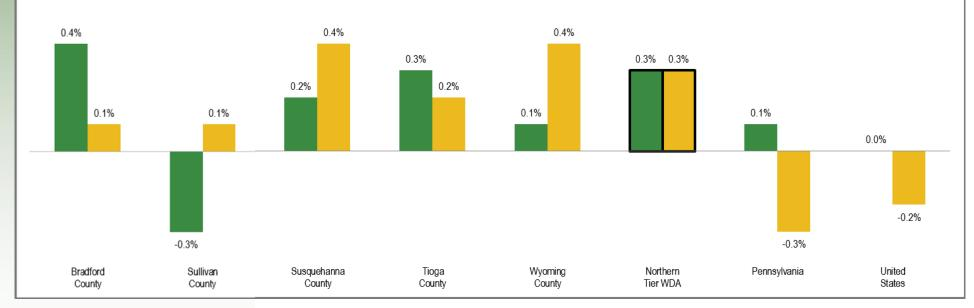
### **July 2019**

#### **Unemployment Rates**

	July 2019	June 2019	July 2018
Bradford County	4.0%	3.6%	3.9%
Sullivan County	4.2%	4.5%	4.1%
Susquehanna County	4.1%	3.9%	3.7%
Tioga County	4.8%	4.5%	4.6%
Wyoming County	4.5%	4.4%	4.1%
Northern Tier	4.3%	4.0%	4.0%
Pennsylvania	3.9%	3.8%	4.2%
United States	3.7%	3.7%	3.9%

The unemployment rate represents the proportion of individuals in the civilian labor force who are not working, but are waiting for a layoff to end or are actively seeking work. The graph below highlights changes in unemployment rates.

#### Change in Unemployment Rate: July 2019



Month Change Year Change



Preliminary July 2019 seasonally adjusted data (downloaded August 2019) Provided by the Center for Workforce Information and Analysis (CWIA), Pennsylvania Department of Labor and Industry. CWIA is not liable for the content as presented nor does CWIA necessarily endorse the statements made herein.

Prepared by the Central Pennsylvania Workforce Development Corporation (CPWDC)